

TGS 4161 - for the detection of Carbon Dioxide

Features:

Applications:

- * High selectivity to CO2
- * Compact size
- * Low dependency on humidity
- * Long life and low cost
- * Low power consumption

- * Indoor air quality control
- * CO₂ monitors

TGS4161 is a new solid electrolyte CO₂ sensor which offers miniaturization and low power consumption. A range of 350~10,000ppm of carbon dioxide can be detected by TGS4161, making it ideal for indoor air control applications.

The CO_2 sensitive element consists of a solid electrolyte formed between two electrodes, together with a printed heater (RuO₂) substrate. By monitoring the change in electromotive force (EMF) generated between the two electrodes, it is possible to measure CO_2 gas concentration.

The top of the sensor cap contains adsorbent (zeolite) for the purpose of reducing the influence of interference gases.

TGS4161 exhibits a linear relationship between Δ EMF and CO₂ gas concentration on a logarithmic scale. The sensor displays good long term stability and shows excellent durability against the effects of high humidity.

The figure below represents typical sensitivity characteristics of TGS4161. The Y-axis is indicated as Δ EMF which is defined as follows:

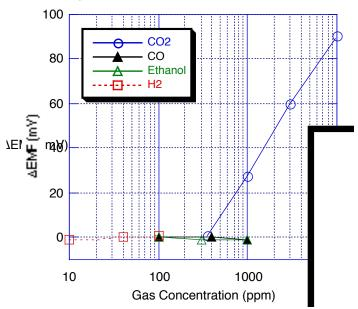
ΔEMF=EMF1 - EMF2 where EMF1=EMF in 350 ppm CO₂ EMF2=EMF in listed gas concentration



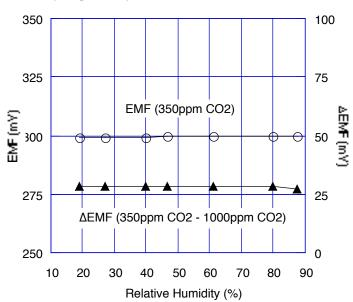
The figure below shows typical humidity dependency of TGS4161. Again, the Y-axis is indicated as Δ EMF which is defined as follows:

ΔEMF=EMF1 - EMF2 where EMF1=EMF in 350 ppm CO₂ EMF2=EMF in 1000ppm CO₂

Sensitivity Characteristics:



Humidity Dependency:

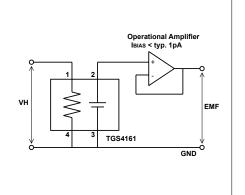


IMPORTANT NOTE: OPERATING CONDITIONS IN WHICH FIGARO SENSORS ARE USED WILL VARY WITH EACH CUSTOMER'S SPECIFIC APPLICATIONS. FIGARO STRONGLY RECOMMENDS CONSULTING OUR TECHNICAL STAFF BEFORE DEPLOYING FIGARO SENSORS IN YOUR APPLICATION AND, IN PARTICULAR, WHEN CUSTOMER'S TARGET GASES ARE NOT LISTED HEREIN. FIGARO CANNOT ASSUME ANY RESPONSIBILITY FOR ANY USE OF ITS SENSORS IN A PRODUCT OR APPLICATION FOR WHICH SENSOR HAS NOT BEEN SPECIFICALLY TESTED BY FIGARO.

Basic Measuring Circuit:

The TGS4161 sensor requires heater voltage (V_H) input. The heater voltage is applied to the integrated heater in order to maintain the sensing element at a specific temperature which is optimal for sensing. Electromotive force (EMF) of the sensor should be measured using a high impedance (>100 G Ω) operational amplifier with bias current < 1pA (e.g. Texas Instruments' model #TLC271). Since the solid electrolyte type sensor

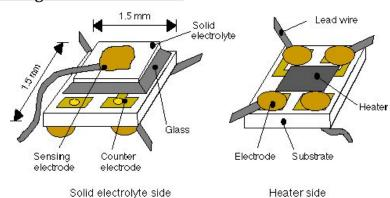
functions as a kind of battery, the EMF value itself would drift using this basic measuring circuit. However, the change of EMF value (Δ EMF) shows a stable relationship with the change of CO₂ concentration. Therefore, in order to obtain an accurate measurement of CO₂, a special microprocessor for signal processing should be used with TGS4161. Figaro can provide a special evaluation sensor module (AM-4-4161) for TGS4161.



Specifications:

| <u>Specifications.</u> | | | | |
|----------------------------|---------------------------------|------|--|--------------------------------------|
| Model number | | | TGS 4161 | |
| Sensing element type | | | Solid electrolyte | |
| Target gases | | | Carbon dioxide | |
| Typical detection range | | | 350 ~ 10,000 ppm | |
| Electrical characteristics | Heater resistance | Rн | $70\pm7\Omega$ at room temp. | |
| | Heater current | lн | approx. 50mA | |
| | Heater power consumption | Рн | approx. 250mW | |
| | Electromotive force | EMF | 220~490mV in 350ppm CO2 | |
| | Sensitivity | ΔEMF | 44~72mV | EMF(350ppm CO2)- EMF(3500ppm CO2) |
| | Heater voltage | Vн | 5.0 ± 0.2V (DC) | |
| Sensor characteristics | Response time | | approx. 1.5 min. (to 90% of final ΔEMF value) | |
| | Measurement accuracy | | approx. ±20% at 1,000ppm CO2 | |
| Operating conditions | | | -10~50°C, 5~95%RH | |
| Strorage conditions | | | -20~60°C, 5~90%RH (store in moisture proof bag with silica gel) | |
| Standard test conditions | Test gas condition | | CO2 in air at 20±2°C, 65±5%RH | |
| | Circuit condition | | VH = 5.0±0.05V DC | |
| | Conditioning period before test | | 12 hours or longer | |

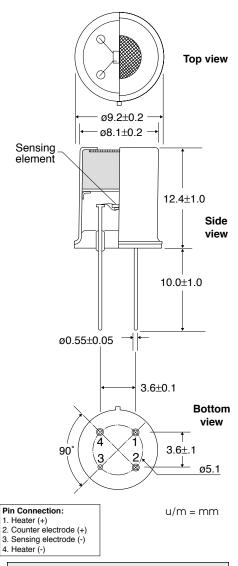
Sensing Element Structure:



For information on warranty, please refer to Standard Terms and Conditions of Sale of Figaro USA Inc.

REV: 12/05

Structure and Dimensions:



FIGARO USA, INC.

121 S. Wilke Rd. Suite 300 Arlington Heights, IL 60005 USA Phone: (1)-847-832-1701

Fax: (1)-847-832-1705 email: figarousa@figarosensor.com